

EZ-IO[®] T.A.L.O.N.[™] Tactically Advanced Lifesaving Intraosseous Needle One Device, Seven Site System





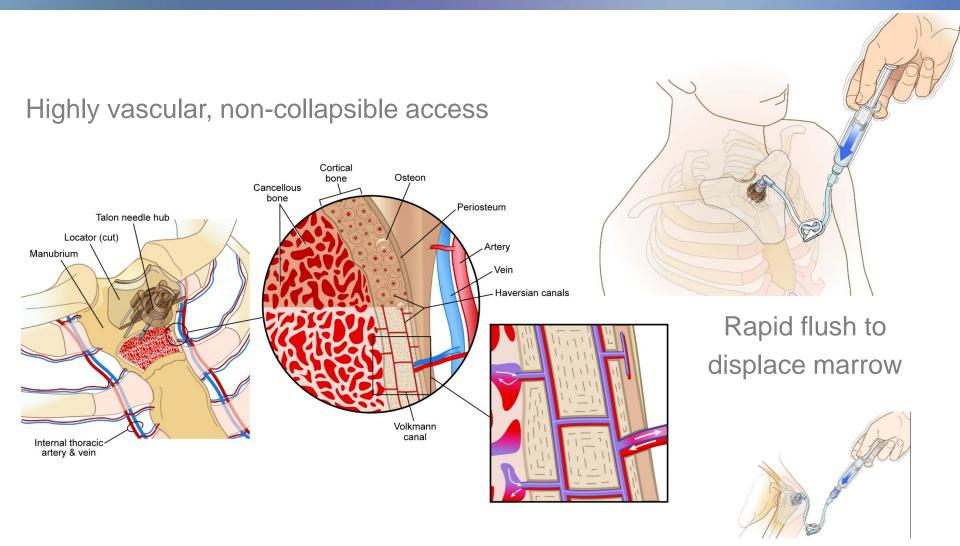
TACTICAL ADVANTAGE



- When rapid fluid or pharmacological resuscitation is required in emergency situations including (but not limited to):
 - Cardiac/Respiratory Arrest
 - Trauma
 - Shock
 - RSI
 - Anaphylaxis
 - Chemical exposure



ANATOMY AND PHYSIOLOGY





CONTRAINDICATIONS

- Fracture of target bone
- IO or attempted IO in the target bone within the previous 48 hours
- Prosthesis or orthopedic procedure at insertion site
- Infection at area of insertion
- Inability to identify landmarks
- Osteoporosis (sternal application only)



PACKAGE CONTENTS

- Sternal Locator
- 15 gauge 38.5 mm manual IO needle set
- EZ-Connect® Extension Set
- Warning label



40kg or over		1.8mm x 38.5mm	
		T.A.L.	D.N.
lescription f Contents	aty.	CNLY to sale by or on the on	
T.A.L.O.N.™ 156 x 38.5mm	1	Non pyrogenic. Device is/are not made with a Single Use	and Component(s) atural nubber lates.
(TRAOSSEOUS NEEDLE SET art No. 9081		1 Instructions are	die Set and extension set sterile. Do not use if kaging is damaged or open.
Z-Connect® (Extension Set) Priming Volume - Approx. 1.0ml)	1	EC REP	Made in the U.S.A.
art No. 9013 SN #6515-01-540-9808		Emergo Europe Molenstrast 15	
uick Reference Card	1	2513BH, The Hague The Netherlands	EF. 9081 0086
ternal Locator	1	U.S. and International Patients Issued and Pending. Wicknew Corporation WWW.Wdacaw.com 4350 (odeht) Selme RJ, Sale 150 Shavano Park, TX 78249-2995 8530 Rev B	
Z-10® Wristband art No.9012	1		

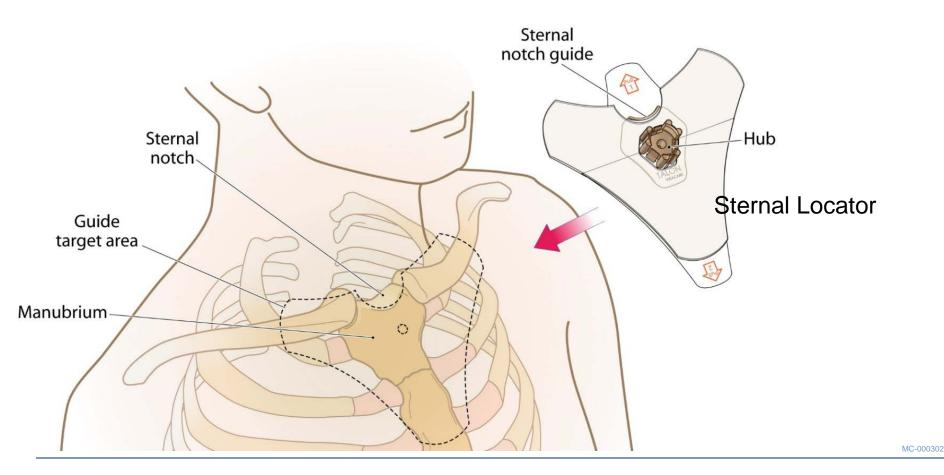
- Sharps protector
- Wristband
- Quick Guide Reference Card





STERNAL SITE IDENTIFICATION

The Sternal Locator *must* be used when inserting the EZ-IO[®] T.A.L.O.N[™] Needle Set into the sternum

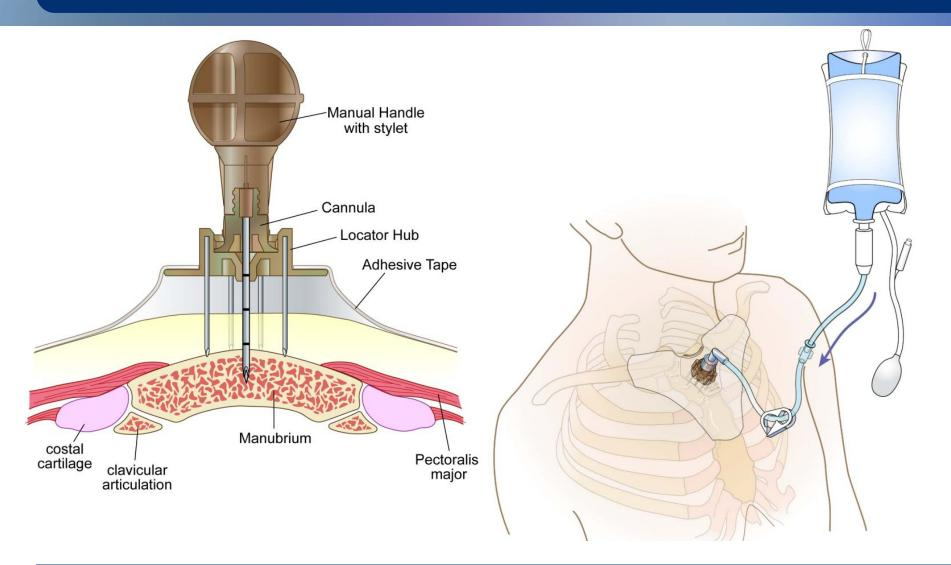




6

MC-000302

STERNAL SITE TECHNIQUE





PROXIMAL HUMERUS SITE IDENTIFICATION



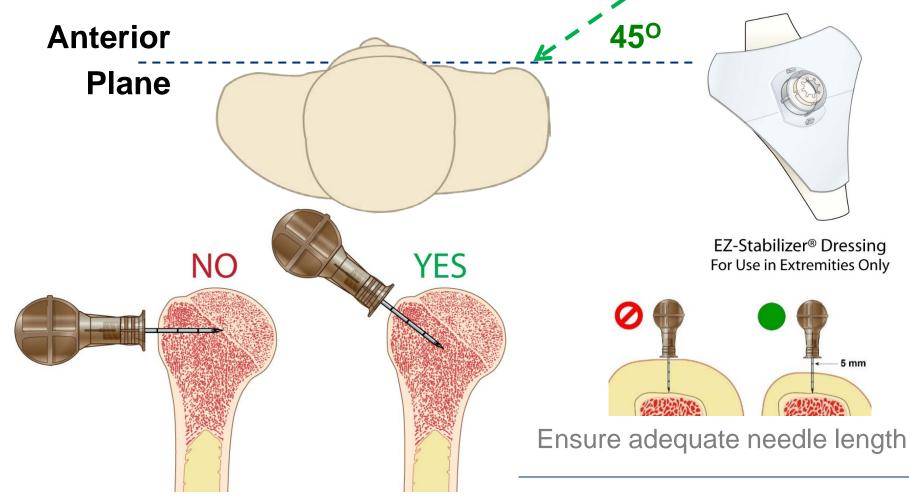




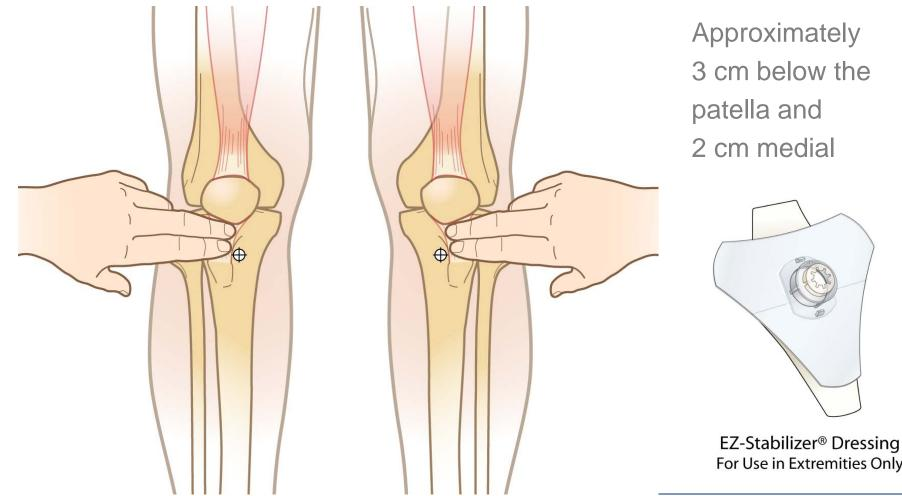


PROXIMAL HUMERUS INSERTION

Aim needle tip at a 45 degree angle to the anterior plane and posteromedial



Teleflex®



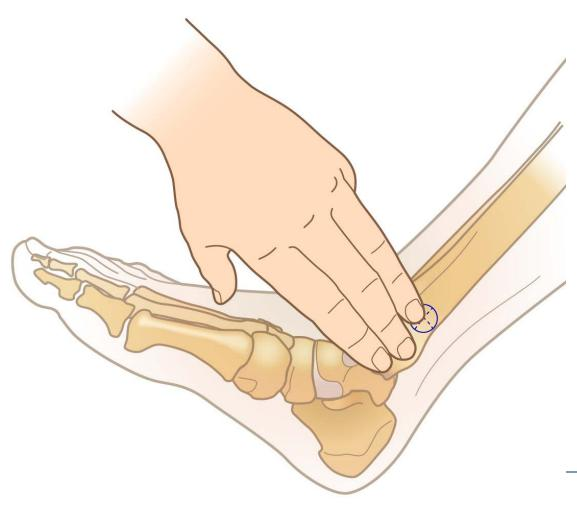


10

For Use in Extremities Only



DISTAL TIBIA SITE IDENTIFICATION (ADULT)



Approximately 3 cm proximal to the most prominent aspect of the medial malleolus, on the flat center aspect of the

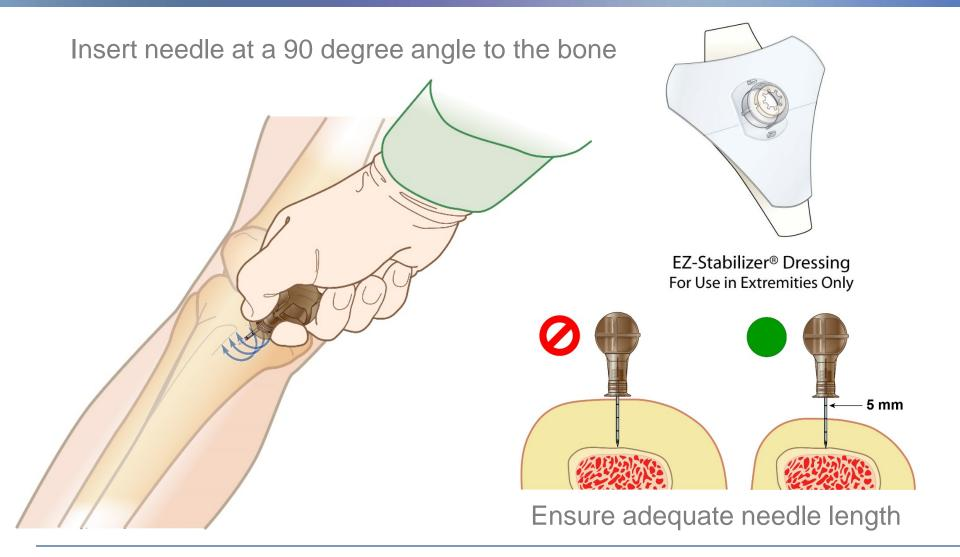
bone



EZ-Stabilizer[®] Dressing For Use in Extremities Only

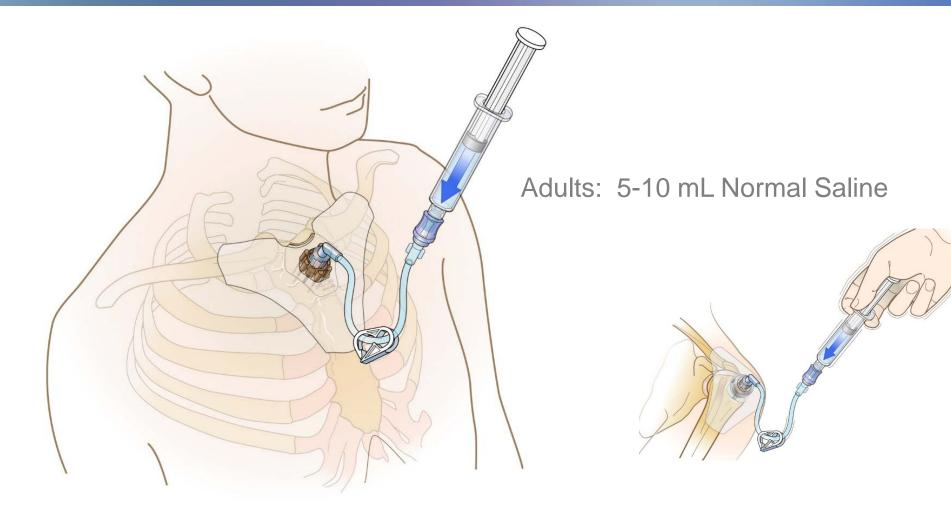


TIBIA INSERTION TECHNIQUE





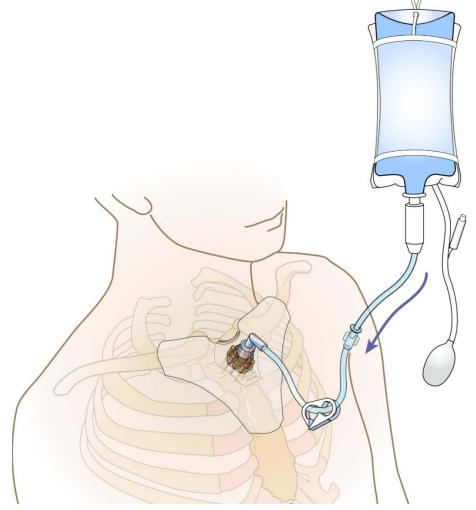
RAPID FLUSH



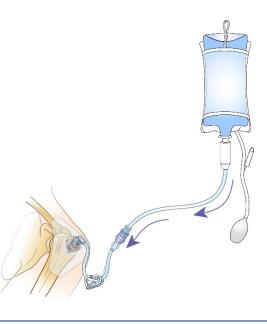
Consider for blood typing and other commonly ordered labs



INFUSION AND MEDICATIONS



- For optimal flow infuse with pressure
- Administer medications in same dose, rate and concentration as given via peripheral IV





MC-000302

RECOMMENDED ANESTHETIC TECHNIQUE FOR ADULTS

Prime extension set with 2% lidocaine (IV lidocaine)

Slowly infuse 2% lidocaine 40 mg over 120 seconds

Allow lidocaine to dwell in IO space 60 seconds

Flush with normal saline

Slowly infuse 2% lidocaine 20 mg over 60 seconds

Observe cautions/contraindications for lidocaine, confirm dose per institution



ASSESSMENT

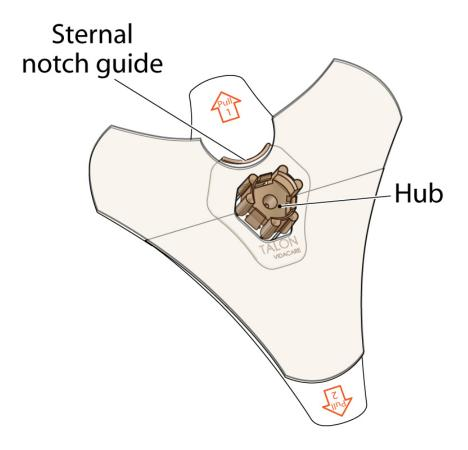
Site/Catheter

- Intact/patent
- Dressing and connections are secure
- Need for repeat flush
- Evidence of complications

Pain assessment

• Need for additional lidocaine

Sternal Locator vs. EZ-Stabilizer® Dressing

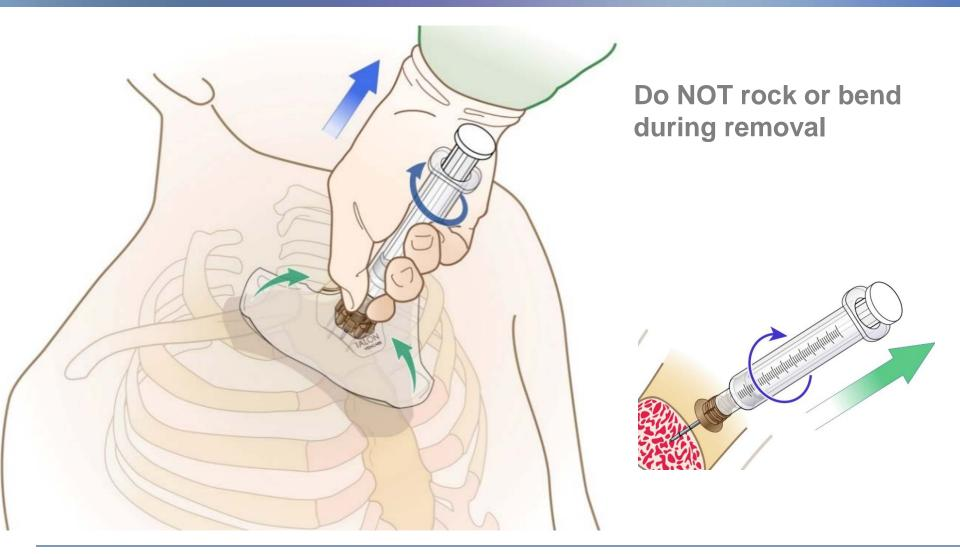


Sternal Locator For Use in Sternum Only

EZ-Stabilizer[®] Dressing For Use in Extremities Only

Teleflex®







18

MC-000302

24 Hour Clinical Support 800-680-4911

Teleflex, EZ-IO. EZ-Connect, EZ-Stabilizer and T.A.L.O.N. are trademarks or registered trademarks of Teleflex Incorporated or its affiliates. © 2014 Teleflex Incorporated. All rights reserved. MC-000302

